

Total Synthesis of N-Methylwelwitindolinone D Isonitrile

Vikram Bhat, Kevin M. Allan, and Viresh H. Rawal*

Department of Chemistry, The University of Chicago, Chicago, Illinois 60637, United States

Supporting Information

ABSTRACT: Described is a concise total synthesis of N-methylwelwitindolinone D isonitrile, the first in a family of complex bicyclo[4.3.1]decane-containing indole alkaloids to yield to synthesis. The complete carbon core of the natural product was assembled rapidly through a Lewis acid-mediated alkylative coupling followed directly by a palladium-catalyzed enolate arylation reaction. The final ring of the pentacycle was introduced by an indole oxidation/ cyclization, and the isonitrile was installed through the rearrangement of an aldehyde to an isothiocyanate followed by desulfurization.

n 1994, Moore and co-workers reported the isolation of a novel In 1994, Moore and co-workers reported and family of indole alkaloids from the blue-green algae Hapalosi-(1 \sim 2 Γ)¹ A series phon welwitschii and Westiella intricata (1-3; Figure 1).¹ A series of more highly oxidized congeners, including N-methylwelwitindolinone D isonitrile (5), was later isolated from the terrestrial cyanophytes Fischerella muscicola and Fischerella major.² Preliminary evaluation has shown these alkaloids to display a wide variety of biological activities, ranging from antifungal effects to microtubule depolymerization and reversal of P-glycoproteinmediated multidrug resistance in human carcinoma cells.^{3,4} With the exception of welwitindolinone A isonitrile (1), all members of this family have in common a carbon framework that fuses the 3- and 4-positions of an oxindole to the 2- and 6-positions of a densely functionalized cyclohexanone moiety, producing the characteristic bicyclo[4.3.1]decane ring system. The interesting biological properties and structural challenges presented by these alkaloids have inspired synthesis efforts from numerous laboratories.⁵ However, despite notable progress, the bridged welwitindolinones (2-5) have to date eluded these attempts at chemical synthesis.⁶ Herein we report the first total synthesis of *N*-methylwelwitindolinone D isonitrile (5).

Our objective was to develop a route that would enable the rapid construction of a functionalized bicyclo [4.3.1] decane unit, suitably adorned with functionality to provide access to most members of this family of alkaloids. The initial efforts were focused on 5, the sole pentacyclic member of the family (Scheme 1). The bridgehead isonitrile moiety was expected to be available from the corresponding isothiocyanate, which in turn could be derived from the neopentyl aldehyde via a littleused oxime rearrangement. The spiro-fused tetrahydrofuran was envisioned to arise from α -hydroxy oxindole 6, which is reminiscent of the proposed biosynthetic precursor to 5^{2} . The bicyclo[4.3.1]decane carbon core (7) of the natural product would be stitched through a palladium-catalyzed intramolecular

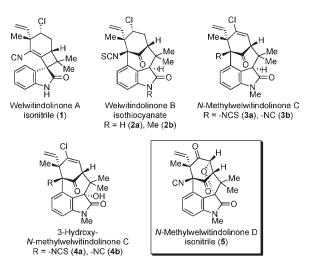
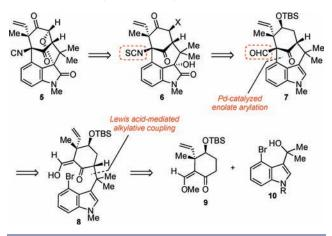


Figure 1. Representative welwitindolinones.

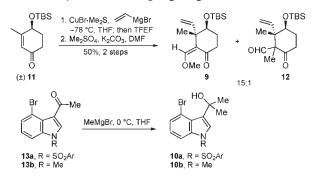
Scheme 1. Retrosynthetic Analysis of 5



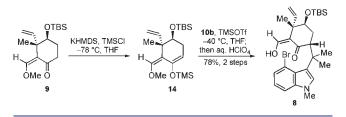
enolate arylation of vinylogous acid 8.5h Further disconnection led to two roughly equal-sized fragments, 9 and 10, that could be conjoined through a Friedel-Crafts-type alkylation.

In preparation for the alkylative coupling, we sought to quickly assemble the two partners, 9 and 10, from readily available materials (Scheme 2). Vinylogous ester 9 was prepared by addition of vinyl cuprate to the known enone 11^{51,7} followed by quenching the intermediate enolate with Zayia's reagent, 2,2,2-trifluoroethyl formate (TFEF).⁸ Methylation of the

February 28, 2011 Received: Published: March 29, 2011

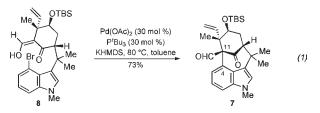


Scheme 3. Synthesis of Cyclization Precursor 8



resultant vinylogous acid then provided ester 9 in 47% overall yield, accompanied by trace quantities of the C-methylation product, ketoaldehyde 12. Indole coupling partner 10 was prepared from the requisite 3-acetyl indole (13) upon addition of methylmagnesium bromide.^{5h,t} With the necessary fragments in hand, we set forth on the crucial alkylative coupling. Vinylogous ester 9 was converted to silvl enol ether 14, which was used without purification (Scheme 3). The reaction of silvl enol ether 14 with N-sulfonyl indole 10a was promoted with SnCl₄ and provided the desired product with complete diastereoselectivity, albeit in low yield ($\sim 25\%$).^{5h,9} Attempts to improve the yield by using other Lewis acids were frustrated by competing dehydration of the tertiary alcohol. Reasoning that a more electron-rich indole would better stabilize the transient benzylic cation, we examined the coupling of 14 with N-methyl indole alcohol 10b, which was prepared by an analogous sequence (Scheme 2).¹⁰ The best results were obtained when this reaction was promoted with TMSOTf, wherein the weakly basic triflate counterion was expected to be less effective at deprotonation of the benzylic cation.¹¹ Aqueous acidic workup of the reaction mixture afforded vinylogous acid 8 as a single diastereomer in 78% overall yield from 13b (Scheme 3). The use of the N-methyl indole component not only provided the coupled product in high yield, with all of the carbons found in the natural product, but also avoided the use of the sulfonyl protecting group.

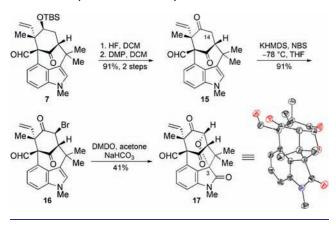
Completion of the bicyclo[4.3.1]decane framework was expected to be accomplished using a palladium-catalyzed intramolecular enolate arylation to form the key C4–C11 bond (eq 1). This transformation presented a notable challenge in that it would set in place vicinal quaternary stereocenters. Moreover, to our knowledge, the transition metal-catalyzed α -arylation of a β -ketoaldehyde is without precedent.¹² An evaluation of palladium sources, ligands, bases, and solvents ultimately identified Pd-(OAc)₂ and tri-*tert*-butylphosphine (1:1) as the optimum catalyst complex. The use of this catalyst system in combination with KHMDS in toluene at 80 °C afforded the desired tetracycle (7) in 73% yield. Significantly, this seven-step sequence enabled us to prepare multigram quantities of 7, which possesses the bicyclo-[4.3.1]decane core common to the majority of the welwitindolinones.



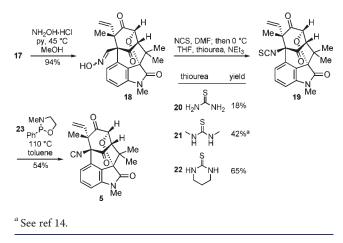
Next, we turned our attention to the installation of the spirocyclic tetrahydrofuran, the final ring in the pentacyclic structure of the natural product. To this end, the TBS group in 7 was removed with HF, and the resulting alcohol was oxidized using the Dess-Martin reagent (Scheme 4). In view of the caged architecture of tetracycle 15, bromination α to the ketone (C14) was expected to occur selectively from the convex face. In the event, deprotonation of 15 with KHMDS and treatment of the resulting enolate with N-bromosuccinimide gave rise to bromodione 16 as a single diastereomer, with the halide ideally oriented for subsequent intramolecular displacement from the opposite face. Critical for the displacement reaction was selective introduction of the hydroxyl group at C3 through oxidation of the indole. The options available for this oxidation were dictated by the presence of other oxidizable functionality present in the molecule, most notably the aldehyde. Among the oxidants examined, dimethyldioxirane (DMDO)¹³ was found to be the most effective. To our delight, subjection of 16 to a freshly prepared solution of DMDO resulted not only in the desired diastereoselective oxidation of the indole to the 3-hydroxy oxindole but also in spontaneous cyclization of this intermediate to furnish the desired pentacycle (17). X-ray crystallography provided unambiguous confirmation of the structure of 17.

The final hurdle en route to completion of the natural product lay in conversion of the aldehyde functionality to an isonitrile. We had hoped to achieve this transformation by taking advantage of an interesting rearrangement reaction that converts oximes to isothiocyanates.¹⁵ Not only would reductive desulfurization of the latter provide access to the sought-after isonitrile, but the general strategy would likely pave the way for the synthesis of additional members of this alkaloid family (e.g., **3a** and **4a**). With this goal in mind, aldehyde **17** was converted to the

Scheme 4. Synthesis of Pentacycle 17



Scheme 5. Synthesis of N-Methylwelwitindolinone D Isonitrile (5)



corresponding oxime (18, Scheme 5). Following Kim's one-pot protocol,^{15b} 18 was treated with *N*-chlorosuccinimide followed by thiourea (20) and triethylamine to give isothiocyanate 19 in 18% yield. We found that the yield of this transformation could be improved through the use of *N*,*N'*-dialkylthioureas, and the isocyanate could ultimately be prepared in up to 65% yield using propylenethiourea 22. This transformation is postulated to proceed through a nitrile oxide, which then reacts with the thiourea to give an oxathiazoline through a formal [3 + 2]cycloaddition reaction. Rearrangement of the putative oxathiazoline then affords the isothiocyanate. Finally, desulfurization of the isothiocyanate was realized using oxazaphospholidine 23¹⁶ to provide *N*-methylwelwitindolinone D isonitrile (5) in 54% yield.

In summary, we have successfully completed the total synthesis of *N*-methylwelwitindolinone D isonitrile (**5**), the first member of the bicyclo[4.3.1]decane family to yield to synthesis. The synthesis features a Lewis acid-mediated alkylative coupling in succession with a palladium-catalyzed intramolecular arylation to assemble the tetracyclic carbon scaffold in only seven steps from commercially available materials. Oxidation of the indole with concomitant closure of the spirocyclic ether was used to construct the final ring of the natural product. An improved protocol was developed for the conversion of the aldehyde to an isothiocyanate, a transformation that has not been exploited previously in total synthesis. This concise route (14 steps, 4.8% overall yield) lays the groundwork for approaches to additional members of the welwitindolinone alkaloid family.

ASSOCIATED CONTENT

Supporting Information. Experimental details, characterization data, NMR spectra, complete ref 5s, and X-ray crystal data (CIF). This material is available free of charge via the Internet at http://pubs.acs.org. The X-ray crystal data have also been deposited at the Cambridge Crystallographic Data Centre (CCDC 814975).

AUTHOR INFORMATION

Corresponding Author vrawal@uchicago.edu

COMMUNICATION

ACKNOWLEDGMENT

Generous financial support from the National Cancer Institute of the NIH (R01 CA101438) is gratefully acknowledged. We thank Dr. I. M. Steele for X-ray crystallographic assistance and Dr. A. Jurkiewicz for assistance with NMR spectroscopy.

REFERENCES

(1) Stratmann, K.; Moore, R. E.; Bonjouklian, R.; Deeter, J. B.; Patterson, G. M. L.; Shaffer, S.; Smith, C. D.; Smitka, T. A. *J. Am. Chem. Soc.* **1994**, *116*, 9935–9942.

(2) Jimenez, J. I.; Huber, U.; Moore, R. E.; Patterson, G. M. L. J. Nat. Prod. **1999**, 62, 569–572.

(3) Smith, C. D.; Zilfou, J. T.; Stratmann, K.; Patterson, G. M. L.; Moore, R. E. *Mol. Pharmacol.* **1995**, *47*, 241–247.

(4) Zhang, X.; Smith, C. D. Mol. Pharmacol. 1996, 49, 288–294.

(5) (a) Konopelski, J. P.; Deng, H.; Schiemann, K.; Keane, J. M.; Olmstead, M. M. Synlett 1998, 1105-1107. (b) Wood, J. L.; Holubec, A. A.; Stoltz, B. M.; Weiss, M. M.; Dixon, J. A.; Doan, B. D.; Shamji, M. F.; Chen, J. M.; Heffron, T. P. J. Am. Chem. Soc. 1999, 121, 6326-6327. (c) Kaoudi, T.; Ouiclet-Sire, B.; Seguin, S.; Zard, S. Z. Angew. Chem., Int. Ed. 2000, 39, 731-733. (d) Deng, H.; Konopelski, J. P. Org. Lett. 2001, 3, 3001-3004. (e) Jung, M. E.; Slowinski, F. Tetrahedron Lett. 2001, 42, 6835-6838. (f) López-Alvarado, P.; García-Granda, S.; lvarez-Rúa, C.; Avendaño, C. Eur. J. Org. Chem. 2002, 1702-1707. (g) Ready, J. M.; Reisman, S. E.; Hirata, M.; Weiss, M. M.; Tamaki, K.; Ovaska, T. V.; Wood, J. L. Angew. Chem., Int. Ed. 2004, 43, 1270-1272. (h) MacKay, J. A.; Bishop, R. L.; Rawal, V. H. Org. Lett. 2005, 7, 3421-3424. (i) Baudoux, J.; Blake, A. J.; Simpkins, N. S. Org. Lett. 2005, 7, 4087-4089. (j) Greshock, T. J.; Funk, R. L. Org. Lett. 2006, 8, 2643-2645. (k) Lauchli, R.; Shea, K. J. Org. Lett. 2006, 8, 5287-5289. (1) Xia, J.; Brown, L. E.; Konopelski, J. P. J. Org. Chem. 2007, 72, 6885-6890. (m) Richter, J. M.; Ishihara, Y.; Masuda, T.; Whitefield, B. W.; Llamas, T.; Pohjakallio, A.; Baran, P. S. J. Am. Chem. Soc. 2008, 130, 17938-17954. (n) Boissel, V.; Simpkins, N. S.; Bhalay, G.; Blake, A. J.; Lewis, W. Chem. Commun. 2009, 1398-1400. (o) Boissel, V.; Simpkins, N. S.; Bhalay, G. Tetrahedron Lett. 2009, 50, 3283-3286. (p) Tian, X.; Huters, A. D.; Douglas, C. J.; Garg, N. K. Org. Lett. 2009, 11, 2349-2351. (q) Trost, B. M.; McDougall, P. J. Org. Lett. 2009, 11, 3782-3785. (r) Brailsford, J. A.; Lauchli, R.; Shea, K. J. Org. Lett. 2009, 11, 5330-5333. (s) Freeman, D. B.; et al. Tetrahedron 2010, 66, 6647-6655. (t) Heidebrecht, R. W., Jr.; Gulledge, B.; Martin, S. F. Org. Lett. 2010, 12, 2492-2495. (u) Ruiz, M.; López-Alvarado, P.; Menéndez, J. C. Org. Biomol. Chem. 2010, 8, 4521-4523.

(6) Two elegant syntheses of 1, the unique, cyclobutane-containing member of the family, have been reported. See: (a) Baran, P. S.; Richter, J. M. J. Am. Chem. Soc. 2005, 127, 15394–15396. (b) Reisman, S. E.; Ready, J. M.; Hasuoka, A.; Smith, C. J.; Wood, J. L. J. Am. Chem. Soc. 2006, 128, 1448–1449.

(7) (a) Galano, J.-M.; Audran, G.; Monti, H. *Tetrahedron* **2000**, *56*, 7477–7481. (b) Uttaro, J.-P.; Audran, G.; Galano, J.-M.; Monti, H. *Tetrahedron Lett.* **2002**, *43*, 2757–2760. (c) Palombo, E.; Audran, G.; Monti, H. *Synlett* **2006**, 403–406. (d) Nicolaou, K. C.; Li, H.; Nold, A. L.; Pappo, D.; Lenzen, A. *J. Am. Chem. Soc.* **2007**, *129*, 10356–10357.

(8) Zayia, G. H. Org. Lett. 1999, 1, 989-991.

(9) (a) Muratake, H.; Natsume, M. *Tetrahedron* 1990, 46, 6331–6342.
(b) Sakagami, M.; Muratake, H.; Natsume, M. *Chem. Pharm. Bull.* 1994, 42, 1393–1398.

(10) Compound **10b** was prepared in four steps (76% yield) from commercially available 2-bromo-6-nitrotoluene. See: (a) Maehr, H; Smallheer, J. M. J. Org. Chem. **1981**, *46*, 1752–1755.(b) Reference Sh.

(11) Fu, T.-H.; Bonaparte, A.; Martin, S. F. Tetrahedron Lett. 2009, 50, 3253–3257.

(12) For examples of α -arylation of β -ketoaldehydes using stoichiometric organometallic reagents, see: (a) Collins, D. J.; Cullen, J. D.; Fallon, G. D.; Gatehouse, B. M. Aust. J. Chem. **1984**, 37, 2279–2294. (b) Krawczuk, P. J.; Schöne, N.; Baran, P. S. Org. Lett. **2009**, 11, 4774–4776.

Journal of the American Chemical Society

(13) For additional examples employing DMDO to prepare 3-hydroxy oxindoles directly from indoles, see: (a) Zhang, X.; Foote, C. S. J. Am. Chem. Soc. 1993, 115, 8867–8868. (b) Adam, W.; Ahrweiler, M.; Peters, K.; Schmiedeskamp, B. J. Org. Chem. 1994, 59, 2733–2739. (c) Suárez-Castillo, O. R.; Sánchez-Zavala, M.; Meléndez-Rodríguez, M.; Castelán-Duarte, L. E.; Morales-Ríos, M. S.; Joseph-Nathan, P. Tetrahedron 2006, 62, 3040–3051.

(14) Yield based on a two-step procedure: see ref 15a.

(15) (a) Kim, J. N.; Ryu, E. K. *Tetrahedron Lett.* **1993**, *34*, 8283–8284. (b) Kim, J. N.; Jung, K. S.; Lee, H. J.; Son, J. S. *Tetrahedron Lett.* **1997**, *38*, 1597–1598.

(16) Mukaiyama, T.; Yokota, Y. Bull. Chem. Soc. Jpn. **1965**, 38, 858–859.